MODERN

8100000

2020 INSERT Electric Fireplace Catalog



ABOUT US

Modern Flames was established in 2008 and has quickly become the innovative leader in contemporary electric fireplace design and technology. After pioneering the linear electric fireplace throughout North America, Modern Flames' brand has skyrocketed with many firsts to market which include; the first linear recessed electric fireplace, the first fully built-in electric fireplace, the first outdoor electric and now the first steam electric fireplace. Modern Flames has reinvented the electric fireplace look with its NEW Hybrid-FX™ flame technology. Modern Flames' products have gained

2 notoriety with architects, designers, builders and homeowners for its

unbelievable life-like flame appearance, ease of installation and affordable cost to the builder compared to wood and gas. With global movement into greener building and high efficiency products, Modern Flames' new FusionFire™ technology allows consumers to achieve the look of a fireplace without sacrificing the realism of a real fire. With a new corporate headquarters and expanded warehouse in Phoenix, Arizona, along with it's new steam technology, Modern Flames continues to be a leader in the electric fireplace industry. Modern Flames is innovating the industry standards of tomorrow.

CONTENTS

4-5 Sunset Charred Oak Logs Electric Log Set - Li-ion Battery or Plug-in

6-7 ZCR2 Series

Electric Fireplace Insert



SUNSET CHARRED OAK LOGS Electric Log Set





The Sunset Charred Oak Electric Logs set is the industries first battery powered and Wi-Fi enabled electric logs. This electric log set is designed to simply be unpackaged and installed into any existing wood burning fireplace without the hassle of running a electrical line. The Sunset Charred Oak features High Definition resin log detail, unsurpassed bark detail, 8 color paint scheme, Realistic LED ember bed, 6 stage lighting intensity and flame settings, hidden manual controls & Wi-Fi capability. Never has it been easier to add a full featured electric log set to your wood burning fireplace.

HIGH DEFINITION RESIN LOG & BARK DETAIL



OPTIONAL BATTER PACK & CHARGER (10 hours of use)






26" LOG DIMENSIONS 12.25" Height 25.5" Width 13.5" Depth

20" LOG SET ALSO AVAILABLE

20" LOG DIMENSIONS: 10" Height 19.5" Width 10" Depth

STANDARD FEATURES











ZCR2 INSERT Electric Fireplace Insert

The ZCR2 Series is specifically designed to insert into an existing 30" – 42" wood burning fireplace and provide a beautiful and economical substitute to a gas log set or gas insert. Simply run power to your fireplace & insert the ZCR2 into the firebox without the need of screws or attaching hardware. The ZCR2 comes standard with new canyon driftwood logs & contemporary glacier glass for a traditional or contemporary look. A standard 4800 BTU heater & touch screen controls with a remote are all included. Finish off the ZCR2 with one of five different trim options to fit a plethora of unique firebox openings.

OPTIONAL TRIM KITS



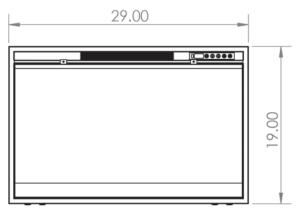
Trim Kit: TK-ZCR2-3222

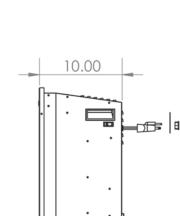
UPGRADE STOLL DOOR FRONTS Available in Black or Brushed Bronze



ZCR2 DIMENSIONS

Trim Kit: TK-ZCR2-3824





Trim Kit: TK-ZCR2-4326

REMOTE CONTROL Separate controls for on/off variable heat and variable flame.

STANDARD FEATURES Realistic Flame Appearance Lasy Access Push Button controls 1400 Watt /4800 BTU Heater Fits into Existing Zc Fireboxes Glowing LED Canyon Juniper Log Set 3 Stage Flame Brightness Can be Installed Beneath a TV Remote Control

MODERN FLAMES

ModernFlames.com 3515 E. Atlanta Ave. Phoenix, AZ 85040 (602) 268-9353 • (877) 246-9353

J



INNOVATING THE INDUSTRY STANDARDS OF TOMORROW